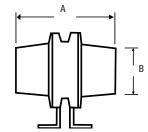
## **MANROSE CLASSIC INLINE HYPER FAN**

Duct Size	Model No.	Switching Method	Performance	Order Code
150mm	Hyper150	Standard	394m <sup>3</sup> /hr	FAN0085

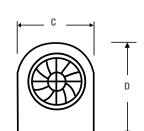
- This high efficiency inline fan is designed to provide high levels of extraction.
- The ball bearing motor prolongs the life of the motor.
- Includes 1.3m lead and 3 pin plug.
- Supported by a 5 year warranty.

## **DIMENSION INFORMATION (MM)**

Models	Α	В	C	D
Hyper150	200	143	170	185

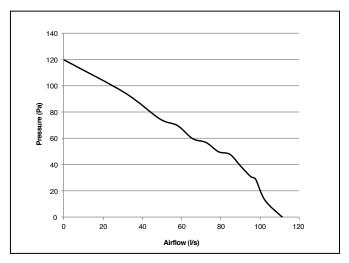


Dimensions



## **TECHNICAL SPECIFICATION & PERFORMANCE DATA**

Models	Hyper150		
Power	220-240 V ~ 50Hz		
Fan Performance	394m <sup>3</sup> /hr		
Fan Wattage	27W		
Maximum Pressure	120 Pa		
Sound Level	38dB(A)@3m		
IP Rating	IPX2		



Performance - Hyper150

## **Switching Options**

1. Standard Model - operates from remote switch (not supplied). NOTE: All fan flow rates quoted are free air delivery.



Hyper 150